

TC SERIES CONE CRUSHERS



WORKS FOR YOU.

RELIABLE

You Can Depend On Terex® TC Cone Crushers

Optimum Performance

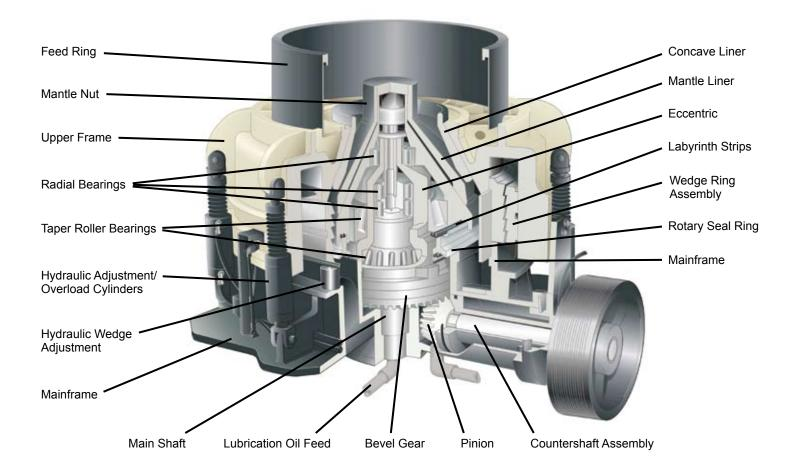
- · Advanced crusher geometry
- Excellent product shape through attrition crushing
- · High output capability
- · Production of high quality material

Low Cost of Operation

- · High capacity with energy efficiency
- · Low wear costs
- · Exceptional reliability

Ease of Maintenance

- · Accessible external hydraulics
- · Simple assembly and dismantling
- · Quick manganese change





Benefits and Features

Robust Construction

Fully automatic controls

Designed for the most arduous applications

Low Profile

Important where headroom is restricted Ideally suited for mobile plant application

Advanced Hydraulics

Accessible external hydraulics

Hydraulic setting adjustment

Automatic hydraulic overload protection and reset

Simple Wear Part Change

Designed for fast changeover
Keeps downtime to a minimum
Readily accessible from above machine
- no need to remove cone head

Unrestricted feed opening reduces blockages and bridging, and increases output

Advanced Bearing Arrangement

High capacity taper and cylindrical roller bearings Long trouble free service Low friction characteristics compared with 'old fashioned plain bearings'

Proven Sealing Arrangement


Utilizes rotary seal ring, piston rings and double row labyrinth seals

Overload Protection

Hydraulic relief system with automatic reset

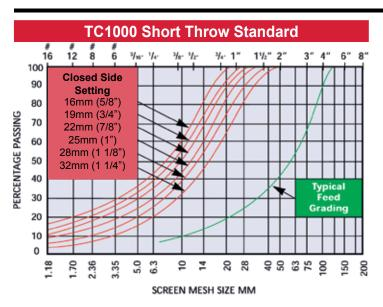
Setting Adjustment/Unblocking Facility

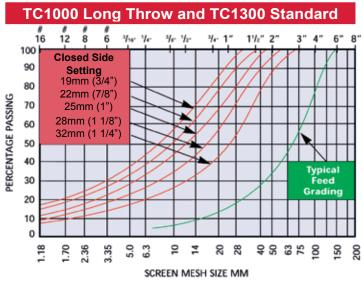
Push button controlled hydraulic cylinders raise and lower the upper frame assembly to adjust the crusher setting and to unblock the crushing chamber

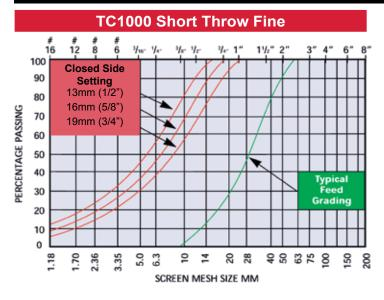


PRODUCTIVE

Performance Charts









Feed and product curves are relative and based on actual test data. If the feed varies from that shown, products and capacities will also vary. Consult Terex® Minerals Processing Systems for more information.

Closed Side Settings and Approximate Capacities										
Standard Chamber	Maximum Feed Size		Approximate Capacities							
			Closed Side	16 mm	19 mm	22 mm	25 mm	28 mm	32 mm	
	mm	inches	Setting	5/8 in	3/4 in	7/8 in	1 in	1 1/8 in	1 1/4 in	
TC1000 M.C.	160	6 1/4	M. tph	90-110	105-120	115-140	120-150	130-160		
Short Throw	160		U.S. tph	100-120	115-130	125-155	130-165	140-175		
TC1000 X.C.	405	7 1/2	M. tph		105-120	115-150	135-160	145-170	150-180	
Short Throw	195		U.S. tph		115-130	125-165	150-175	160-185	165-200	
TC1000 M.C.	100	0.414	M. tph		125-145	140-170	145-180	155-190		
Long Throw	160	6 1/4	U.S. tph		135-160	155-185	160-195	170-210		
TC1000 X.C.	405	7 1/2	M. tph			140-180	165-195	175-205	180-220	
Long Throw	195		U.S. tph			155-195	180-215	190-225	200-240	
TC1300	220	8 1/2	M. tph			220-255	235-275	250-295	260-320	
Standard			U.S. tph			240-280	260-300	275-325	285-350	

Closed Side Settings and Approximate Capacities											
Fine Chamber	Maximum Feed Size		Approximate Capacities								
	mm	inches	Closed Side Setting	mm	ins	mm	ins	mm	ins	mm	ins
				13	1/2	16	5/8	19	3/4	22	7/8
TC1000	63	63 2 1/2	M. tph	70 - 100		80 - 110		85 - 125			
Short Throw	0.5		U.S. tph 75 - 110		90 - 120		95 - 135				
TC1000	63	2 1/2	M. tph	85 - 120		95 - 130		100 - 150			
Long Throw	63	2 1/2	U.S. tph	95 - 130		105 - 140		110 - 165			
TC1300	63	63 2 1/2	M. tph	n 165 - 185		180 - 200		195 - 220		210 - 240	
Standard	63		U.S. tph	180 -	- 220	200	- 220	215	- 240	230 -	- 260

Crusher Capacity

The capacities given are approximate. They are based on crushing clean, dry, well graded aggregate weighing loose about 1600kg/m³ (100lbs/ft³) and having a specific gravity of 2.6 - 2.8. Wet sticky feeds will reduce crusher capacities.

Capacities will vary according to the method of feed and the size, gradation, compressive strength, toughness, friability and moisture content of the feed. Capacities are for open circuit applications.

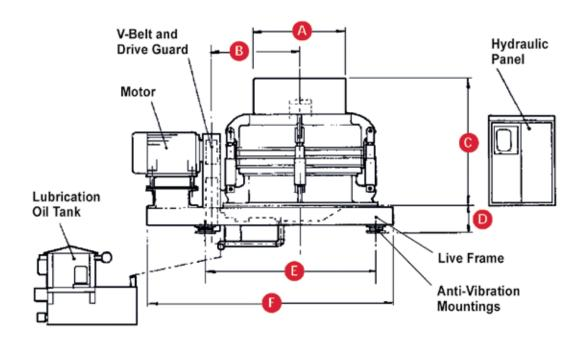
Crusher Settings

The crusher settings shown in the tabulation are for general guidance only and when operation is required toward the lower end of the setting range, Terex® Minerals Processing Systems should be consulted to verify the application.

Crusher Grading

The grading curves provided are a guide only and will vary with rock characteristics.

BUILT TOUGH



Approximate Overall Dimensions								
Model		TC1	000	TC1300				
		mm	inches	mm	inches			
Α	mm	1168	46	1410	55 1/2			
В	mm	1160	45 5/8	1415	55 3/4			
С	Max	1730	68	2268	89 1/4			
	Min	1525	60	2020	79 1/2			
D	mm	289	11 3/8	356	14			
E	mm	2250	88 1/2	2375	93 1/2			
F	mm	3286	129 3/8	3875	152 1/2			

Footnote: Dimensions shown are approximate only and are subject to change. Use only certified installation drawings for construction purposes.

Optional Equipment

- Motor
- · Vee Belt Drive, Guard and Motor Pulley
- · Live Frame Assembly with Anti-Vibration Mountings
- · System 3 Hydraulics
- · System 4 Hydraulics

Terex[®] **TC Cone Crusher Specifications**

Drive Details								
Model		TC1000	TC1000	TC1300				
Model		Short Throw	Long Throw	Standard				
Power Required	kW	160	170	225				
Power Required	HP	215 230		300				
Dulloy D.C. Diameter	mm	630	630	630				
Pulley P.C. Diameter	inches	24 3/4	24 3/4	24 3/4				
Dulloy Face Width	mm	213	213	213				
Pulley Face Width	inches 8 3/8		8 3/8	8 3/8				
Pulley Speed	RPM	936	936	718				
Vee Belts		8 - SPC	8 - SPC	8 - SPC				

Weights							
Model	TC1	000	TC1300				
Miodei	kgs	lbs	kgs	lbs			
Base Cone Crusher only	10,000	22,040	22,000	48,500			
Crusher assembled on Live Frame with Motor, Motor Pulley, Vee Belts and Drive Guard	12,000	26,460	26,000	57,320			
Hydraulic Panel (System 2)	300	660	300	660			
Oil Tank with Airblast Cooler	350	770	390	860			

Power Variation

The power required will vary with the feed and product size, capacity and rock characteristics.



Terex[®] Minerals Processing Systems

North America

+1 (800) 248-3821

Hosur, India

+91 4344 302000

Latin/South America

+1 (989) 288-3121

Delhi, India

+91 11 4361 0000

Europe, Africa, Middle East

+44 (0) 28 82 418 790

Kuala Lumpur, Malaysia

+60 3 5631 6199

Australia

+61 3 8551 9300

Bangkok, Thailand

+66 38 214761

Give us a call to learn more about our extensive equipment range.

www.terexmps.com

Effective Date: March 2011. Product specifications and prices are subject to change without notice or obligation. The photographs and/or drawings in this document are for illustrative purposes only. Refer to the appropriate Operator's Manual for instructions on the proper use of this equipment. Failure to follow the appropriate Operator's Manual when using our equipment or to otherwise act irresponsibly may result in serious injury or death. The only warranty applicable to our equipment is the standard written warranty applicable to the particular product and sale and Terex makes no other warranty, express or implied. Products and services listed may be trademarks, service marks or trade-names of Terex Corporation and/or its subsidiaries in the USA and other countries. All rights are reserved. Terex is a registered trademark of Terex Corporation in the USA and many other countries. © 2011 Terex Corporation.

Terex[®] Minerals Processing Systems Form 25532 (3/11)



WORKS FOR YOU.