

# M 084



## **FEATURES**

- Excellent entry level mobile washing unit that is highly robust yet compact and easily manoeuvrable
- Includes a feet hopper complete with reject grid, feed conveyor, washing screen and fully enclosed power unit
- The straightforward proven design ensures low maintenance, low running costs and trouble free operation

## WORKS FOR YOU.

## **FEATURES AND BENEFITS**

- 2 deck 8'x 4' (2.4m x 1.2m) side tensioned screen
- · Feed hopper with reject grid
- Feed conveyor
- Washing screen
- Fully enclosed power unit
- 5 spray bars per deck
- Variable speed control belt feeder
- 100mm (4") water feed pipe
- Hydraulic coupling circuit
- Maximum mobility with fifth wheel, jacking legs, road wheels, brakes
- Manual tipping grid complete with bofar steel bars
- Wash box with 5 nozzle spray bar and wear plate
- Feed conveyor belt scraper
- Transported in 1 40" (12m) container

## **APPLICATIONS**

- Sand and gravel
- Coal
- Crushed materials
- Slag
- Recycled materials
- · All forms of concrete, mortar and asphalt sand
- Iron Ore
- Lake and beach sand
- Silica glass

# **SPECIFICATIONS**

MODEL OPTION	2 & 3 DECK
WORKING LENGTH	19.9m (63'2")
WORKING WIDTH	2.3m (7'10")
WORKING HEIGHT	5.5m (18'4")
GRID AREA	1.6m x 3.0m (5' 3" x 10')
APPROX. WEIGHT	8,900kg (9.81lbs)
HOPPER CAPACITY	5.3m (6.95 <sup>yd</sup> )
HYDRAULIC SYSTEM CAPACITY	182 litres (40 gals)
DIESEL TANK CAPACITY	73 litres (16 gals)
ENGINE SIZE	37kW (50hp)

## **OPTIONS**

- Remote control tipping grid
- Adjustable hopper door
- 3 deck rinser
- Hopper extension 300mm (12") / 500mm (20")
- Anti roll back
- Steel skirting plates
- Electric hydraulic
- Hydraulic oil cooler
- Hydraulic screen angle adjustment
- Screen walkway and access ladder
- 3rd deck (side tensioned screenbox)
- 25mm Aluback rubber lining in washbox
- Sealed pipes with bonded rubber lining
- Rubber lined discharge lips
- · Polyurethane modular decks
- Catchbox
- FAD type braking axle/GLD type braking axle with handbrake



## **HOPPER & GRID**

## ADJUSTABLE ANGLE TIPPING GRID WITH INTEGRAL LOADING, WING PLATES AND SELF CLEANING GRID BARS.

**GRID OPENING** 

1.6m x 3.0m (5' 3" x 10') 102mm (4")

GRID APERTURE102mm (4")THE HOPPER MAY BE FITTED WITH A MANUALLY TIPPED REJECT GRID<br/>WHICH IS NORMALLY SET AT 100MM (4") APERTURE.



## **FEED CONVEYOR**

CONVEYOR BELT	2 ply x 650mm (25.5") wide
DRUMS OUTSIDE DIAMETER	273mm (10.75")
DRUM CENTRES	2.8m (9.3")
MAX FEEDER CONVEYOR BELT SPEED	20m/min (65' 6") empty
DRUM SPEED VARIATION	0-24rpm



#### 650MM (26") WIDE CONVEYOR WITH 30° ROLLER TO PREVENT SPILLAGE

CONVEYOR BELT	2 ply x 650mm (25.5") wide
DRUMS OUTSIDE DIAMETER	273mm (10.75")
DRUM CENTRES	12m (40')
DRUM SPEED	Empty - 125rpm Full- 115rpm
CONVEYOR BELT SPEED	Empty - 107m/min (351ft/min) Full - 100m/min (328 ft/min)



### **STANDARD POWERUNIT & HYDRAULICS**

STANDARD DIESEL ENGINE	Developing 41kW (55hp) at 2200rpm
HYDRAULIC TANK	182 litres (40 gals)
DIESEL TANK	73 litres (16 gals)





## **ROAD TRANSPORT**

Wheels 7.50 x 16 x 16 ply

Lateral protection - optional extra

Lights - optional extra

Hydraulic jacking legs to decrease set-up time

5th wheel kingpin



## 8X4 RINSER SCREENUNIT

 $8^{\prime} \, x \, 4^{\prime} \, (2.4 \, x \, 1.2 m)$  double deck, 4 bearing, free floating screen box

8' x 4' (2.4 x 1.2m) triple deck, 4 bearing, free floating screen box (Optional)

Side tension mesh

5 top deck & 5 bottom deck spray bars

Wash box complete with spray bar


100mm (4") water feed pipe

Part rinser

Working angle  $18^\circ\,\text{and}\,\,24^\circ$ 



0



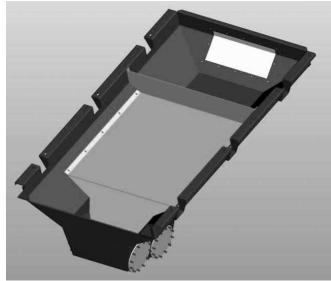
## **CATCH BOX**

One grade or two grades of sand can be produced.

- Fixed division plate
- 2 x 200mm (8") outlets

Single or double grade catch box with option rubber lining



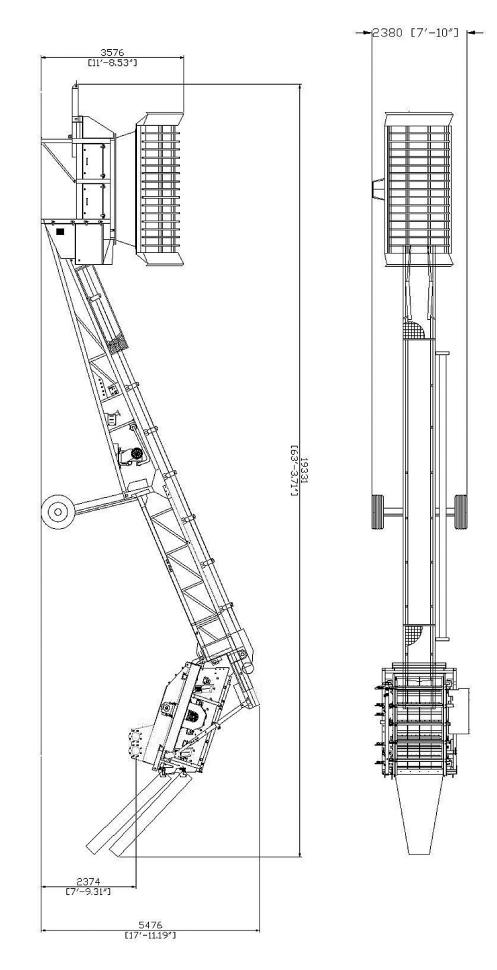




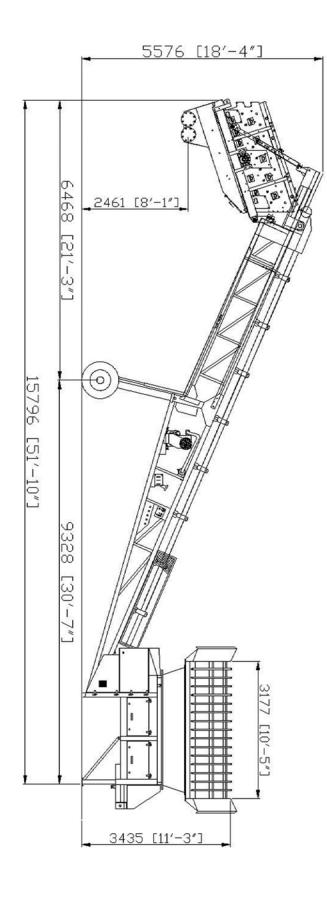


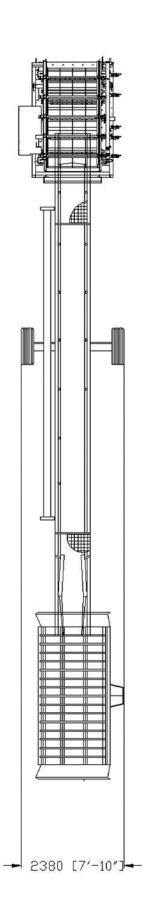
# DIMENSIONS

## 2 DECK WORKING DIMENSIONS

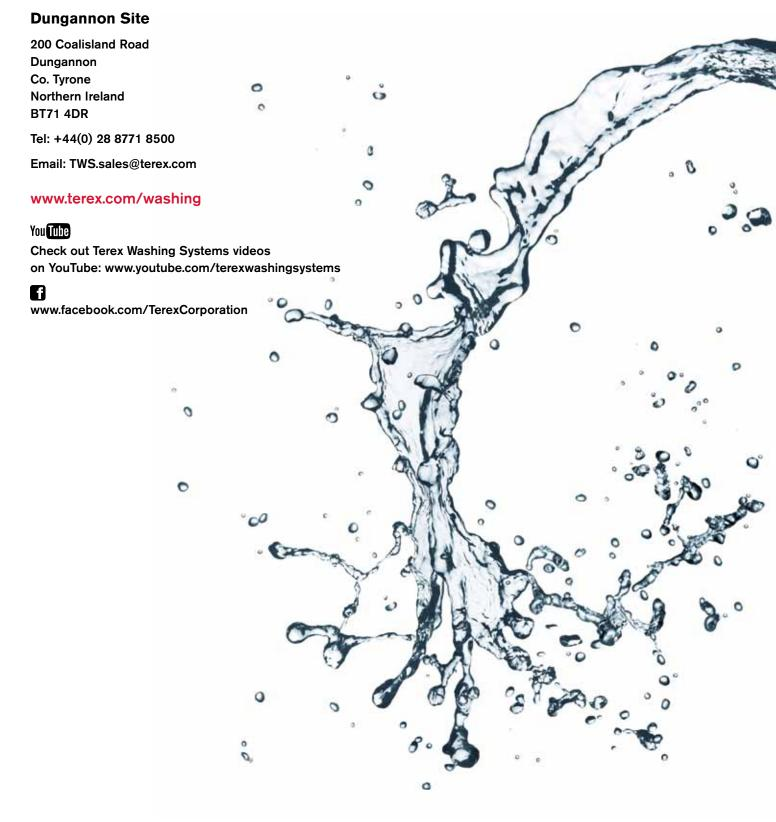


## **3 DECK WORKING DIMENSIONS**





## **TEREX WASHING SYSTEMS CONTACT DETAILS**



Effective Date: July 2012 Product specifications and prices are subject to change without notice or obligation. The photographs and/or drawings in this document are for illustrative purposes only. Refer to the appropriate Operator's Manual for instructions on the proper use of this equipment. Failure to follow the appropriate Operator's Manual when using our equipment or to otherwise act irresponsibly may result in serious injury or death. The only warranty applicable to our equipment is the standard written warranty applicable to the particular product and sale and Terex makes no other warranty, express or implied. Products and services listed may be trademarks, service marks, or trade names of Terex Corporation and/or its subsidiaries in the USA and other countries. All rights are reserved. Terex is a registered trademark of Terex Corporation in the USA and many other countries. © 2010 Terex Corporation.



